Integration of Electric Aircraft in New Zealand: A Power Systems Study

BY GIACOMO LAMPLOUGH


1

Sensitivity: General

Bio

- ·Giacomo Lamplough
- •Power Systems Engineer at Beca
- University of Auckland (UoA)
- •Interested in integration of new technologies and power infrastructure design





Context

• Recent announcements
• Electric aviation in NZ
• More Electric Aircraft (MEA)

Scope

Modelling/Simulation
• Aircraft Design
• Charging infrastructure

Conclusion

Questions (5-10 mins)

Sensitivity: Genera

Next Generation Aircraft

Recent announcement

- Air New Zealand's Memorandum of Understanding (MoU) with Airbus
 - · Research hydrogen-based aircraft

Energy technology options

- Battery electric
- · Hydrogen fuel cell

Context for the wider, next generation aircraft project

 This presentation focuses on charging requirements



Figure 1 - Air New Zealand and Airbus to research future of hydrogen-powered aircraft in Aotearoa [1]

5

Sensitivity: General

Electric Aviation in NZ

• Carbon emissions contribution from the airline industry is an issue

New Zealand is well placed to exploit advances in Electric Aviation

- Scale of its existing regional operations
- Renewable electricity supply
- Trends towards electrification of Aircraft
 - Unknown effect on New Zealand's power grid
- •Infrastructure requirements
 - Power Grid
 - Airports



Figure 2 – Alpha Electro - Single engine light sport aircraft for flight training [2]



Figure 3 - ES-19 aircraft (Swedish Company Heart Aerospace) - Sounds Air to fly Electric Aircraft in NZ by 2026 [3]



Figure 4 - New Zealand's first electric aircraft launched at Christchurch airport [4]

Sensitivity: Genera

More Electric Aircraft (MEA)

MEA - utilisation of electrical power to drive non-propulsive aircraft systems [6]

Recent advancements in technology has allowed electrification of many systems

• Elimination of traditional pneumatic systems [7]

Electrification of loads provide [8]:

- · Lower maintenance
- · Lower weight/volume
- · Higher efficiency
 - · Less carbon emitted

MEA provided incremental steps

 $\,{}^{\circ}\,$ Introducing concept of All-Electric Aircraft



Figure 5 - Air New Zealand's Boeing 787-9 [5]

7

Sensitivity: General

All-Electric Aircraft Design

eVTOL

- Electric Vertical Takeoff and Landing (eVTOL)
- Auckland CBD to Auckland Airport
- Unmanned
- Low capacity
- Short range
- There are hundreds of companies pursuing eVTOL




Figure 6 – Lilium Jet (7-seater) intention to be certified by 2024 [9]







Figure 8 - Joby Aviation S4 [11]



Scope

All Electric Aircraft (AEA) (19-seater)

Hybrid Electric Aircraft (HEA) (25-seater)

By 2030

Figure 11 - N2's Domestic Air Travel Network [14]

ensitivity: Gener

Reference Aircraft

- Design Reference: Bombardier Q300 (50-seats)
- Operational Reference: Beechcraft 1900D (19-seats)
- Turnaround Time: 30 minutes



Figure 12 - Bombardier Q300 (50-seats) basis for AEA and HEA design [15]



Figure 13 - Beechcraft 1900D (19-seats) basis for AEA and HEA network design [16]

1

11

All Electric and Hybrid Electric Parameters

Table 1 - All Electric and Hybrid Electric Aircraft Parameter Comparison

Parameter	AEA	HEA
Max Range (km)	527	527
Max Range with 50% of Battery (km)	245	245
Passenger Count	19	26
Battery Capacity (kWh)	3883	2258
Battery Energy Density (Wh/kg)	687	687
Motor Count	14	14
APU Count	0	2
APU Generator Count	0	2

13

Sensitivity: General

Maximum HEA and AEA Range



Figure 15 - Range parameters of AEA and HEA

- Total power consumption per phase of flight simulated in MATLAB/Simulink
- Conservative reserve capacity assumed

ensitivity: Genera

Charging Requirements

- Operational restrictions
 - Turnaround time < 30 minutes
- Must charge aircraft battery from 50% to 100% in 30 minutes
 - B_{ESS} = Size of Battery (kWh)
 - T_{bc_max} = Maximum charging duration

$$P_{charger}(kW) = \frac{50\% \ of \ B_{ESS}}{T_{bc_max}}$$

Equation 1 - Charge Point Rating Equation

Table 2 - Required Charge Point Rating AEA and HEA

Network Type	Charge Point Rating (MW)
AEA	3.9
HEA	2.3

1

15

Sensitivity: General

Network Summary

- Match Air New Zealand's FY19 capacity
- •HEA design achieves the same capacity as the AEA network with fewer aircraft

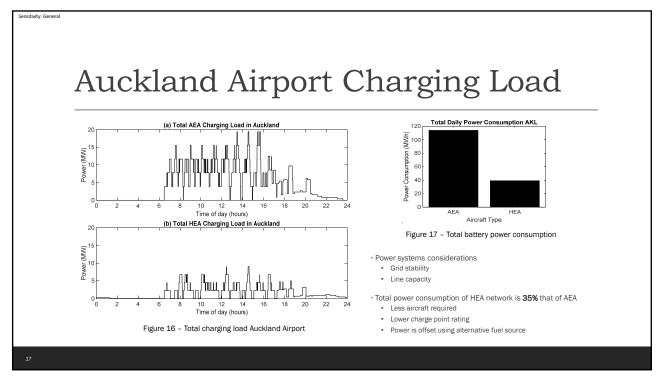
Table 3 - AEA Network Summary

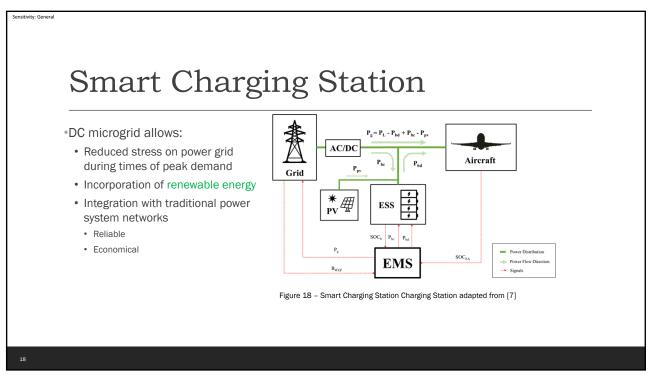
Route	Pax	Daily Route Frequency	Required Aircraft
AKL -> KKE	19	10	2
AKL-> NPL	19	25	4
AKL -> ROT	19	10	2
AKL -> TRG	19	25	4
AKL -> TUO	19	10	2
Total	-	-	14

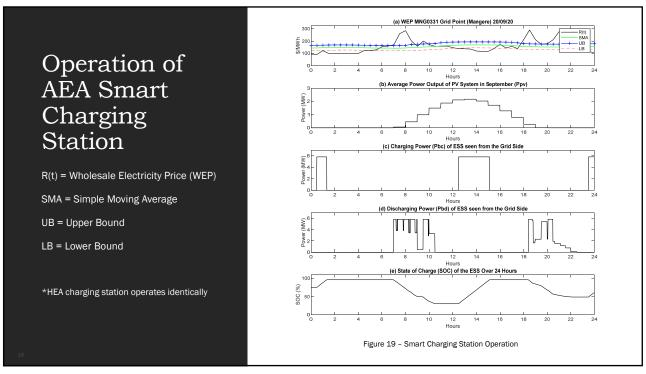
Table 4 - HEA Network Summary

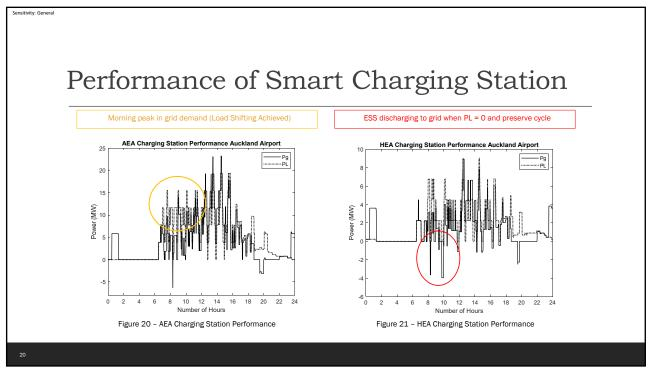
Route	Pax	Daily Route Frequency	Required Aircraft
AKL-> KKE	26	7	1
AKL-> NPL	26	18	3
AKL-> ROT	26	7	1
AKL-> TRG	26	18	3
AKL -> TUO	26	7	1
Total	-	-	9

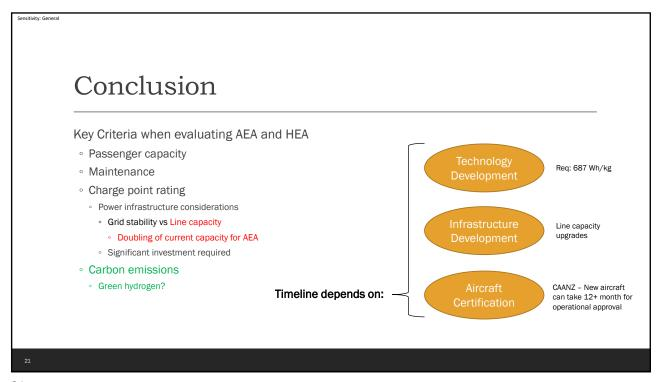
16











Questions?

Sensitivity: Gener

Questions?

What technological readiness level are these aircraft types at?

How did you simulate/model the aircraft?

How did you design the aircraft network?

Why would you choose increase passenger count over range?

When will we actually see electric aircraft in NZ?

How do the Smart Charging stations work?

Green hydrogen...?

2

Sensitivity: General

23

_ •

References

[1] https://australianaviation.com.au/2021/09/air-new-zealand-airbus-pen-deal-to-research-hydrogen-based-aircraft/, and https://www.airnewzealand.com/press-release-2021-airnz-and-airbus-to-research-future-of-hydrogen-powered-aircraft

[2] Alpha Electro, Pipstrel. Available at: <a href="https://www.pipistrel-aircraft.com/aircraft/electric-flight/alpha-electro/#tab-id-flight/alpha-electro

[3] https://www.electricair.nz/

[4] https://www.stuff.co.nz/business/industries/125663239/electric-passenger-aircraft-on-the-horizon-for-regional-routes-aviation-industry-sa

(CIVIL) I Book O III and O II (Food additional and additional addi

 $[7]\ 6334 \# Dgydqfm \# rub 0 du falf \# lifudi \# h f kgr \alpha j lim 4 / Dl fudi \# light half \# ligh$

[8] A. Arabul, E. Kurt, F. Arabul, I. Senol and M. Schrotter, "Perspectives and Development of Electrical Systems in More Electric Aircraft", 202:

[9] https://robbreport.com/motors/aviation/electric-jet-connecting-florida-1234605181/

[10] https://www.electrive.com/2019/10/22/volocopter-completes-first-manned-test-flight/

[11] https://www.jobyaviation.com

[12] https://www.flightglobal.com/airframers/swedens-heart-aerospace-presents-all-electric-regional-aircraft/140307.articl

[13] https://www.eviation.co/

24

Sensitivity: Genera

References

[14] New Zealand Domestic Air Travel Network. Available at: https://www.airnewzealand.co.uk/flights-within-new-zealand

 $[15] \ Bombardier \ Q300. \ Available \ at: \\ \underline{https://www.airnewzealand.co.nz/seat-map-bombardier-q300}$

[16] https://www.flickr.com/photos/106052657@N08/13865098314

 $[17] \ Supply \ and \ Demand \ Image. \ Available \ at: \ https://www.vectorstock.com/royalty-free-vector/demand-and-supply-balance-on-scale-set-vector-25673404$

[18] K. Chaudhari, A. Ukil, K. N. Kumar, U. Manandhar and S. K. Kollimalla, "Hybrid Optimization for Economic Deployment of ESS in PV-Integrated EV Charging Stations," in IEEE Transactions on Industrial Informatics, vol. 14, no. 1, pp. 106-116, Jan. 2018, doi: 10.1109/TII.2017.2713481.

[19] Localised Cost of Electricity. Available at: https://www.mbie.govt.nz/assets/Uploads/utility-scale-solar-forecast-in-aotearoa-new-zealand-v3.pdf

2

25

Sensitivity: General

Future Work

- Hydrogen fuel cell powertrain (aircraft)
- Total Cost of Ownership of Charging Stations
- In Depth System Architecture Modelling of AEA and HEA
- MW Rated Fast Charger
- Battery Thermal Management
- Aircraft Maintenance
- Hybrid Electric Power Consumption

26

Appendix

27

MATLAB/Simulink Simulation

The state of the

